
Cabinet Sealing Strip

The series of container lid sealing strips

Introduction

Cabinet sealing strips are sealing materials specially designed for cabinets. They are installed in the door seams, side panel seams and top panel seams of the cabinet to prevent dust, water vapor and other external environmental factors from entering the cabinet and protect the equipment inside the cabinet from pollution and damage.





Specification

Material

rubber silicone polyurethane etc.

Size

Common sizes include width 5mm - 30mm thickness 2mm -15mm length can be customized as needed.

Surface Treatment

Smooth surface or textured surface to ensure sealing effect.

Color

Black gray white and other colors are available and can also be customized according to the cabinet shell color.

Applicable Scenarios


Cabinet sealing strips are suitable for various cabinets, such as server cabinets, network cabinets, industrial control cabinets, etc. It is widely used in cabinet sealing projects in computer rooms, data centers, factories and other places to protect internal equipment from dust, moisture and other pollutants.





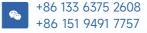


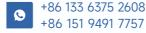












Raw Material Inspection

Strict inspection, quality standards

Production Process Control

Strict implementation



Finished Product Inspection

Quality standards

Performance Testing

Resistant to low temperature, aging, etc.

Precautions

- 1. During installation, ensure that the sealing strip fits the installation surface tightly to avoid gaps to ensure a good sealing effect.
- 2. The length of the sealing strip should match the length of the installation surface to avoid being too long or too short to cause poor sealing effect.
- 3. Check the adhesion of the sealing strip regularly. If it is found to be loose or aging, it should be replaced in time to maintain a good sealing effect.







